

**Delft University of Technology** 

### Substitution Pattern Controlled Quantum Interference in [2.2]Paracyclophane-Based **Single-Molecule Junctions**

Hsu, C.; Reznikova, Ksenia; Schosser, Werner M.; Gallego, Almudena; Beltako, Katawoura; Pauly, Fabian; van der Zant, H.S.J.; Mayor, Marcel

**Publication date** 2021

**Document Version** Final published version

#### Citation (APA)

Hsu, C., Reznikova, K., Schosser, W. M., Gallego, A., Beltako, K., Pauly, F., van der Zant, H. S. J., & Mayor, M. (2021). Substitution Pattern Controlled Quantum Interference in [2.2]Paracyclophane-Based Single-Molecule Junctions. Poster session presented at 10th International Conference on Molecular Electronics, Lyon, France.

#### Important note

To cite this publication, please use the final published version (if applicable). Please check the document version above.

Copyright

Other than for strictly personal use, it is not permitted to download, forward or distribute the text or part of it, without the consent of the author(s) and/or copyright holder(s), unless the work is under an open content license such as Creative Commons.

**Takedown policy** Please contact us and provide details if you believe this document breaches copyrights. We will remove access to the work immediately and investigate your claim.

This work is downloaded from Delft University of Technology. For technical reasons the number of authors shown on this cover page is limited to a maximum of 10.

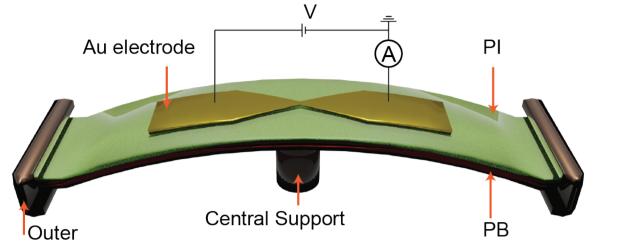
# Substitution Pattern Controlled Quantum Interference in [2.2]Paracyclophane-Based Single-Molecule Junctions

Chunwei Hsu<sup>1</sup>, Ksenia Reznikova<sup>2</sup>, Werner M. Schosser<sup>3</sup>, Almudena Gallego<sup>2</sup>, Katawoura Beltako<sup>3</sup>, Fabian Pauly<sup>3</sup>, Marcel Mayor<sup>2</sup> and Herre S. J. van der Zant<sup>1</sup>

<sup>1</sup>Kavli Institute of Nanoscience, Delft University of Technology; <sup>2</sup>Department of Chemistry, University of Basel; <sup>3</sup>Institute of Physics, University of Augsburg

# Single-molecule study on [2.2]Paracyclophane

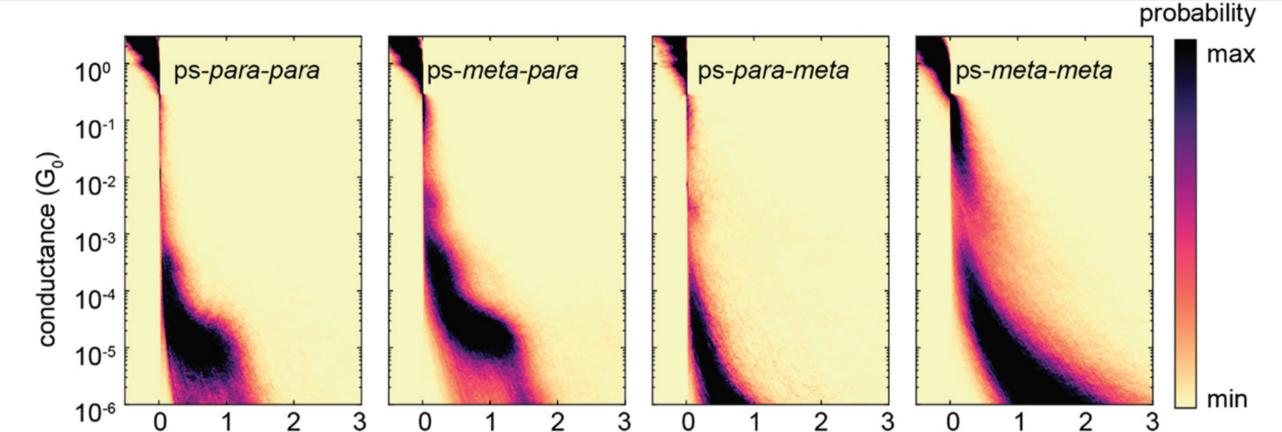
- Mechanically-controlled break junction (MCBJ) forms atomically sharp electrodes by bending the flexible substrate.<sup>1</sup> The precise mechanical movement and atomic contact is ideal for single-molecule characterization.
- [2.2]paracyclophane (PCP) molecules are flexible molecules, which have been experimentally shown to host large mechanosensitivity, originated from quantum interference



os-*meta-para* PCP

ps-*meta-meta* PCP

## MCBJ conductance measurements





ps-para-para PCP

ps-para-meta PCP

- Theoretical calculations predict that the type of QI, constructive or destructive, can be changed by dif- R. ferent substitution patterns of the PCP core.<sup>3,4</sup>
- We create 4 different PCP molecules to study the substitution effect.

1. Agraït, N., Yeyati, A. L. & van Ruitenbeek, J. M. Quantum properties of atomic-sized conductors. Phys. Rep. 377, 81-279 (2003).

2. Stefani, D. et al. Large Conductance Variations in a Mechanosensitive Single-Molecule Junction. Nano Lett. 18, 5981–5988 (2018).

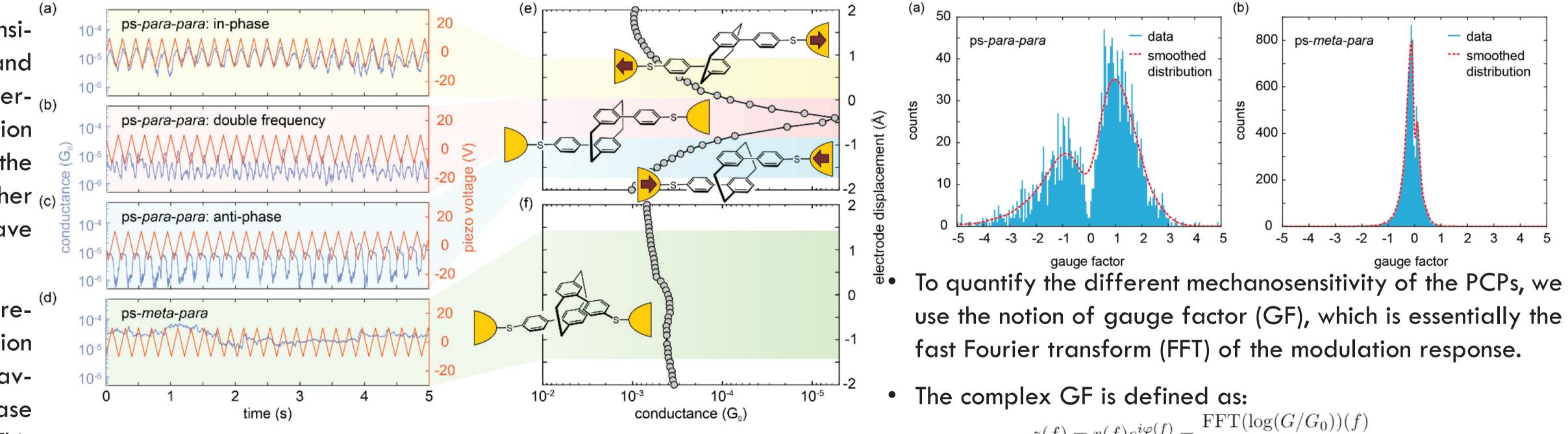
3. Solomon, G. C., Herrmann, C., Vura-Weis, J., Wasielewski, M. R. & Ratner, M. A. The chameleonic nature of electron transport through π-stacked systems. J. Am. Chem. Soc. 132, 7887–7889 (2010). 4. Li, X., Staykov, A. & Yoshizawa, K. Orbital Views on Electron-Transport Properties of Cyclophanes: Insight into Intermolecular Transport. Bull. Chem. Soc. Jpn. 85, 181–188 (2012).

electrode displacement (nm)

- Fast-breaking measurement- We monitor the conductance of the single-molecule junction at 100 mV (ps-para) and 250 mV (ps-meta), while opening the MCBJ. The recorded thousands of consecutive breaking traces are plotted in a two dimensional (2D) histogram, showing the single-molecule conductance distribution.
- meta-phenyl-anchored molecules show no clear conductance plateaus, different from the para-phenyl-anchored cases. It suggests that meta-phenyl-anchored molecules have such low conductance below detection limit.
- On the other hand, ps-meta-coupled PCP shows a higher conductance ps-para-coupled PCP, suggesting a possible substitution effect different from the phenyl-anchoring substitutions.

# Mechanosensitivity & Gauge factor

• To probe the mechanosensitivity of ps-para-para and ps-meta-para PCP, we per- (b) form the distance modulation experiment. We first open the junction by 7.5 Å and further (c) introduce a triangular wave of 5 Å at 5 Hz.



 Only ps-para-para shows re-<sup>(d)</sup> sponses to the modulation with 3 different phase behaviours: in-phase, anti-phase and double frequency. This

corresponds to different initial positions in a conductance dip as a function of displacement. For example, double-frequency corresponds to the vicinity of a conductance dip where conductance increases whenever the molecule is stretched or compressed. These are the same behaviours seen in the reported long PCP, suggesting the presence of Destructive QI (DQI) in ps-para-para PCP.<sup>2</sup>

### Calculated transmission

- Density-functional theory (DFT) based transport calculations have been performed for the 4 PCP molecules.<sup>5</sup> The observed substitution effect are rationalized via the transmission maps.
- For the case of *meta*-phenyl-anchored PCPs, strong DQI is observed leading to low conductance level.
- para-phenyl-anchored PCPs both show higher conductance level. However, a transmission dip is only observed in ps-para-para PCP, consistent with the experimental observations.

ps-para-para PCP ps-meta-para PCP ps-para-meta PCP ps-meta-meta PCP (a)

use the notion of gauge factor (GF), which is essentially the

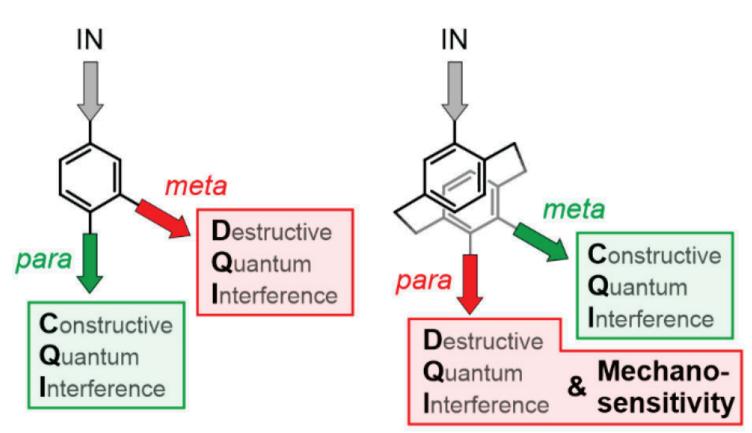
The complex GF is defined as:  

$$z(f) = r(f)e^{i\varphi(f)} = \frac{\text{FFT}(\log(G/G_0))(f)}{\text{FFT}(d/d_0)(f)}$$

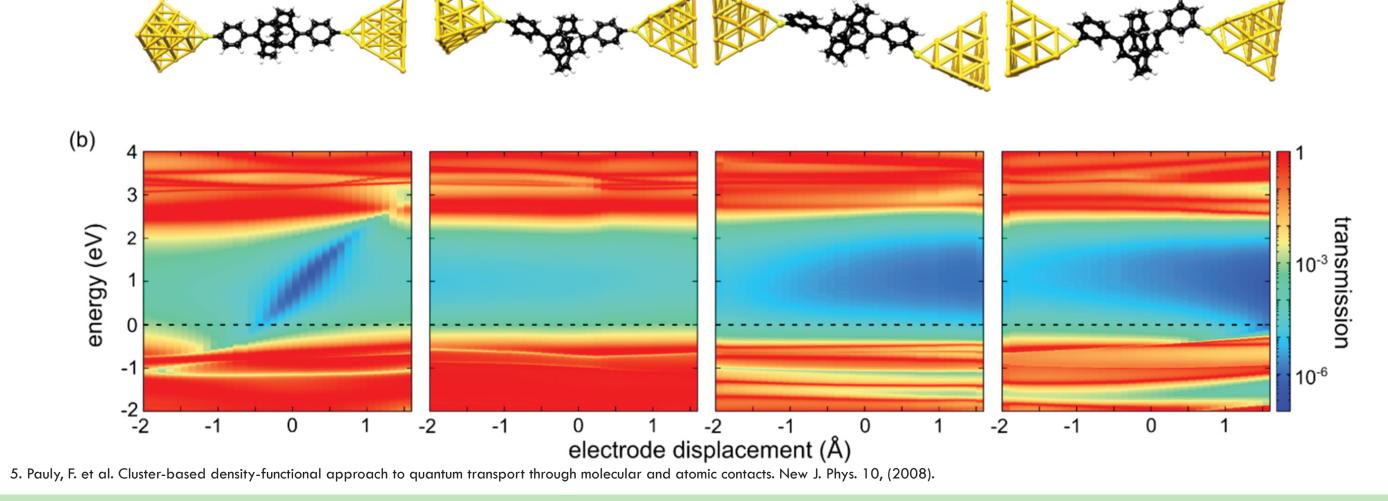
The GF amplitude is large when G responds the modulations. It is evident that ps-para-para is more mechanosensitive than ps-meta-para. It also suggests the absence of DQI in the case of ps-meta-para.

### Summary

- Via the single-molecule study of PCPs we realize the substitution effects at the phenyl groups and PCP cores. This is summarized in the figure here.
- For phenyl rings, constructive QI (CQI) happens for para connection while meta connection gives DQI.



• For PCP cores, CQI happens for ps-meta connection and DQI occurs for ps-para



connection, opposite to the case of phenyl rings.

• Our discovery is in agreement with reported substitution rules of phenyl-like molecule both experimentally and theoretically.<sup>6-9</sup> Within the same molecule, we further demonstrate the predicted substitution rules for PCP molecules.<sup>3,4</sup> This knowledge facilitates the future designs for DQI-based mechanosensitive molecules.

6. Arroyo, C. R. et al. Signatures of Quantum Interference Effects on Charge Transport Through a Single Benzene Ring. Angew. Chemie 125, 3234–3237 (2013).

7. Mayor, M. et al. Electric Current through a Molecular Rod - Relevance of the Position of the Anchor Groups. Angew. Chemie - Int. Ed. 42, 5834–5838 (2003).

8. Kiguchi, M. et al. Effect of anchoring group position on formation and conductance of a single disubstituted benzene molecule bridging au electrodes: Change of conductive molecular orbital and electron pathway. J. Phys. Chem. C 114, 22254–22261 (2010).

9. Yoshizawa, K. An orbital rule for electron transport in molecules. Acc. Chem. Res. 45, 1612–1621 (2012).









